### **1209 N. ARENDELL AVENUE**



#### **ZEBULON, NORTH CAROLINA, 27597**

#### **AVAILABLE**

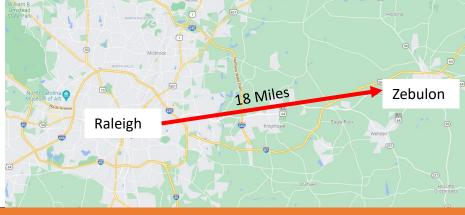
#### **HIGHLIGHTS**

- Zebulon, NC is Just 18 Miles East of Raleigh and is One of the Fastest Growing Municipalities in Wake County with Over 4,900 Homes Either Under Construction or Approved.
- The Site is Located just North of the Intersection of Hwy 264 and N. Arendell Avenue (Over 21,000 VPD).
- Property is Available for Lease, Sale, or BTS opportunities and is a Prime Candidate for Retail, Fast Food, Service, or Storage Uses.
- Zoned Heavy Commercial (HC) Allowing Most All Commercial Uses.

#### **DEMOGRAPHICS**

		1-Mile	3-Mile	5-Mile
<b>iii</b>	Population	2,963	12,405	26,830
	Households	1,111	4,607	9,911
<u> </u>	Avg HH Income	\$101,979	\$86,420	\$78,984
	Employees	1,791	5,312	8,738





Baker Bell

Baker@BellCommercial.net

919.608.9522

Tre Vaughn

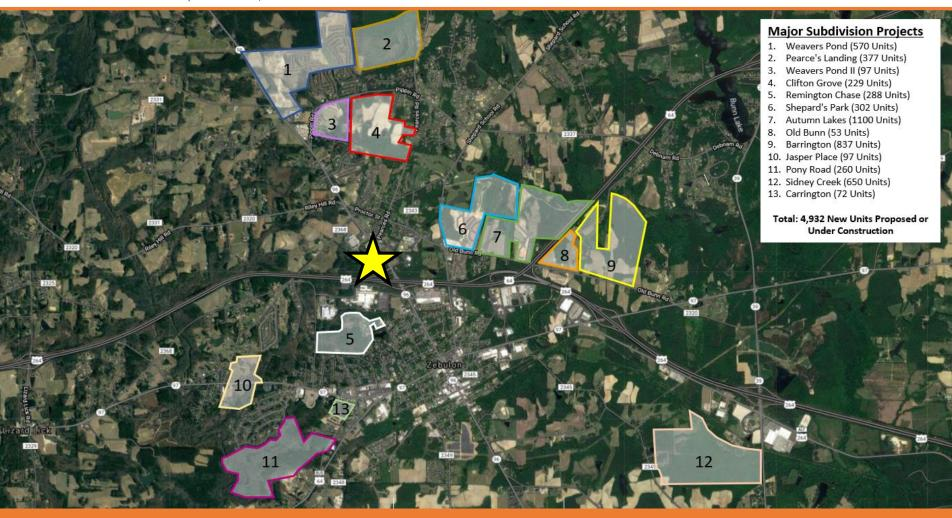
Tre@BellCommercial.net

336.429.0089

## **RESIDENTIAL GROWTH MAP**

BELL COMMERCIAL
Where Strategy Finds Solution

1209 N. Arendell Ave | Zebulon, NC 27597

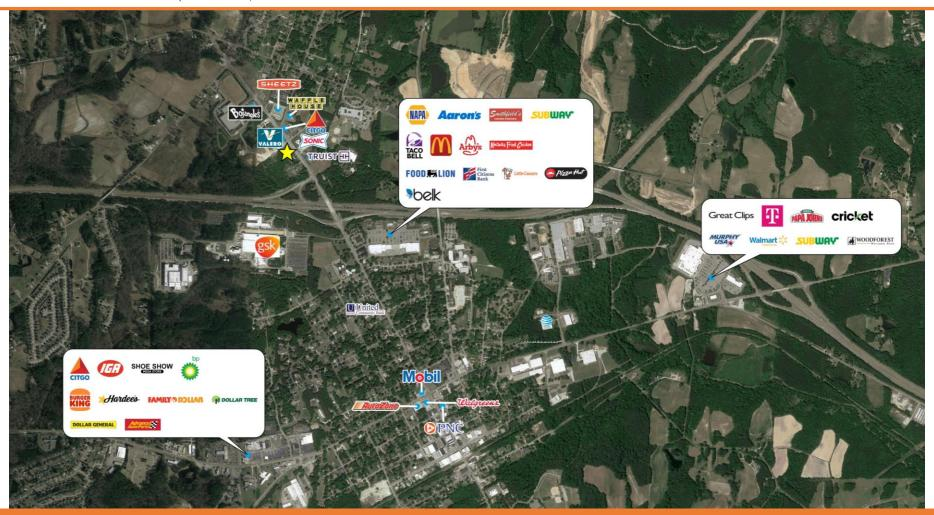


Baker Bell Baker@BellCommercial.net 919.608.9522

### **MARKET AERIAL**

BELL COMMERCIAL
Where Strategy Finds Solution

1209 N. Arendell Ave | Zebulon, NC 27597



Baker Bell Baker@BellCommercial.net 919.608.9522

# **SITE AERIAL**

1209 N. Arendell Ave | Zebulon, NC 27597



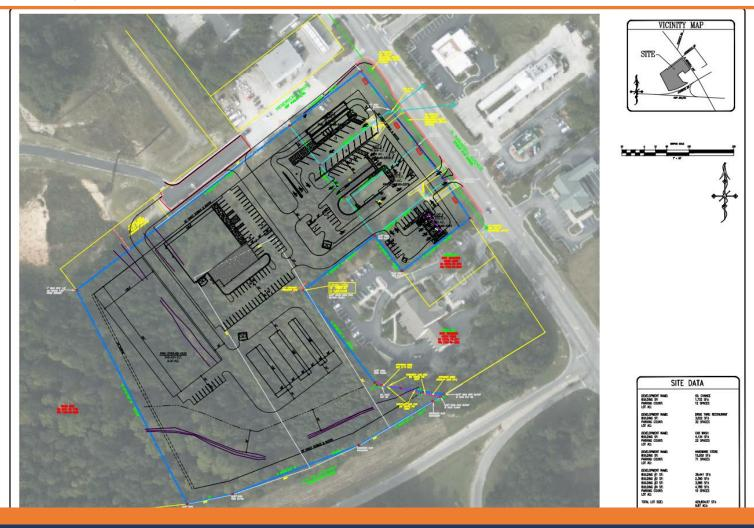


Baker Bell Baker@BellCommercial.net 919.608.9522

# **Concept Plan**

1209 N. Arendell Ave | Zebulon, NC 27597





Tre Vaughn | Tre@BellCommercial.net | 336.429.0089

Baker Bell

Baker@BellCommercial.net

919.608.9522

### **DOT PLANS**

1209 N. Arendell Ave | Zebulon, NC 27597



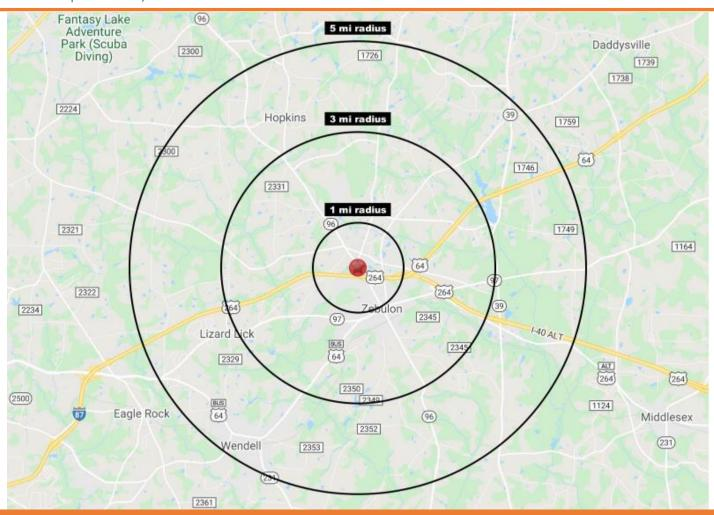


Baker Bell Baker@BellCommercial.net 919.608.9522

### **DEMOGRAPHIC RADIUS MAP**

BELL COMMERCIAL
Where Strategy Finds Solution

1209 N. Arendell Ave | Zebulon, NC 27597



Baker Bell Baker@BellCommercial.net 919.608.9522

# 1, 2 & 3-MILE DEMOGRAPHICS

1209 N. Arendell Ave | Zebulon, NC 27597



1209 N. Arendell Ave			
Zebulon, NC 27597	1 mi	2 mi	3 mi
Population			
2021 Estimated Population	2,963	12,405	26,830
2026 Projected Population	3,251	13,464	29,114
2020 Census Population	2,764	12,020	26,721
2010 Census Population	2,224	9,856	22,690
Projected Annual Growth 2021 to 2026	1.9%	1.7%	1.7%
Historical Annual Growth 2010 to 2021	3.0%	2.4%	1.7%
Households			
2021 Estimated Households	1,111	4,607	9,911
2026 Projected Households	1,223	5,034	10,718
2020 Census Households	1,035	4,435	9,919
2010 Census Households	823	3,599	8,332
Projected Annual Growth 2021 to 2026	2.0%	1.9%	1.6%
Historical Annual Growth 2010 to 2021	0.7%	0.4%	-
Age			
2021 Est. Population Under 10 Years	12.0%	11.5%	11.8%
2021 Est. Population 10 to 19 Years	14.1%	14.3%	14.4%
2021 Est. Population 20 to 29 Years	10.2%	10.1%	11.0%
2021 Est. Population 30 to 44 Years	18.7%	18.0%	18.3%
2021 Est. Population 45 to 59 Years	22.1%	22.0%	21.4%
2021 Est. Population 60 to 74 Years	16.7%	17.5%	16.6%
2021 Est. Population 75 Years or Over	6.3%	6.6%	6.4%
2021 Est. Median Age	39.8	40.7	39.6

1209 N. Arendell Ave.			
Zebulon, NC 27597	1 mi	2 mi	3 mi
Marital Status & Gender			_
2021 Est. Male Population	47.3%	48.1%	48.7%
2021 Est. Female Population	52.7%	51.9%	51.3%
2021 Est. Never Married	21.3%	26.0%	26.5%
2021 Est. Now Married	58.9%	51.4%	50.5%
2021 Est. Separated or Divorced	13.4%	16.3%	16.4%
2021 Est. Widowed	6.5%	6.3%	6.6%
Income			
2021 Est. HH Income \$200,000 or More	8.1%	7.7%	6.2%
2021 Est. HH Income \$150,000 to \$199,999	11.8%	8.7%	5.7%
2021 Est. HH Income \$100,000 to \$149,999	16.4%	15.8%	15.7%
2021 Est. HH Income \$75,000 to \$99,999	15.5%	13.1%	14.1%
2021 Est. HH Income \$50,000 to \$74,999	24.3%	21.7%	22.2%
2021 Est. HH Income \$35,000 to \$49,999	11.9%	11.3%	13.1%
2021 Est. HH Income \$25,000 to \$34,999	4.0%	6.2%	7.5%
2021 Est. HH Income \$15,000 to \$24,999	5.2%	7.8%	7.8%
2021 Est. HH Income Under \$15,000	2.7%	7.6%	7.8%
2021 Est. Average Household Income	\$101,979	\$86,420	\$78,984
2021 Est. Median Household Income	\$80,384	\$70,500	\$64,878
2021 Est. Per Capita Income	\$38,275	\$32,196	\$29,252
2021 Est. Total Businesses	150	423	875
2021 Est. Total Employees	1,791	5,312	8,738

Baker Bell

Baker@BellCommercial.net

919.608.9522

Tre Vaughn

Tre@BellCommercial.net

336.429.0089